Mem. S.A.It. Vol. 85, 678 © SAIt 2014



Memorie della

Gaia detection capabilities of spectroscopic brown dwarf binaries

V. Joergens^{1,2} and S. Reffert³

¹ Max-Planck Institut für Astronomie, Königstuhl 17, 69117 Heidelberg, Germany e-mail: viki@mpia.de

² Institut f
ür Theoretische Astrophysik, Zentrum f
ür Astronomie der Universit
ät Heidelberg, Albert-Ueberle-Str. 2, 69120 Heidelberg, Germany

³ Landessternwarte, Zentrum f
ür Astronomie der Universit
ät Heidelberg, K
önigstuhl 12, 69117 Heidelberg, Germany

Abstract. The astrometric space mission Gaia is expected to detect a large number of brown dwarf binary systems with close orbits and determine astrometric orbit solutions. This will provide key information for the formation and evolution of brown dwarfs, such as the binary frequency and dynamical masses. Known brown dwarf binaries with orbit constraints from other techniques will play an important role. We are carrying out one of the most precise and long-lasting radial velocity surveys for brown dwarf binaries in the ChaI star-forming region at the VLT. We were able to add two orbit determinations to the very small group of brown dwarf and very low-mass binaries with characterized RV orbits. We show here that the astrometric motion of both systems can be detected with Gaia. We predict an astrometric signal of about 1.2 - 1.6 milliarcseconds (mas) for the brown dwarf binary binary Cha H α 8 and of 0.4 - 0.8 mas for the very low-mass binary CHXR 74. We take the luminosity of the companions into account for these estimates and present a relation for the astrometric signature of a companion with non-negligible luminosity.

Key words. brown dwarfs - stars: pre-main sequence - planetary systems - astrometry - binaries: spectroscopic - stars: individual (Cha H α 8, CHXR 74)

1. Introduction

Brown dwarf binaries play an important role in stellar astrophysics, as they are key objects to constrain formation and evolution in the substellar regime. Not only are the frequency and properties of brown dwarf binaries a prerequisite to understand brown dwarf formation, but brown dwarf binaries also provide - apart from microlensing (e.g., Gould et al. 2009) the only means to determine absolute masses from their orbits. As the mass is the most fundamental parameter for the evolution of a (sub)stellar object, mass measurements, in particular at young ages (e.g., Stassun et al. 2006), are invaluable to establish the initial mass function, and to test and constrain evolutionary and atmospheric models. Furthermore, the search for low-mass companions opens the possibility to detect even lower mass and cooler objects (e.g., Joergens & Müller 2007). It addresses the question of the existence and frequency of planets around brown dwarfs, which is an important empirical constraint for planet formation models.

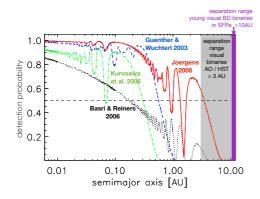


Fig. 1. Detection probability of several RV surveys of brown dwarfs based on Monte-Carlo simulations assuming a random mass ratio M_2/M_1 between 0.2 and 1, random orientation, 3.3 sigma detection, and taking into account the time sampling and errors of the real observations. As discussed in Joergens (2008).

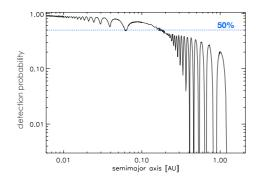


Fig. 2. Same as Fig. 1 for the RV survey of Joergens (2008) and planet mass ratios between 0.01 and 0.2.

The separation distribution of known brown dwarf and very low-mass binaries (Burgasser et al. 2007) has a peak at 3 to 10 AU. This function is well sampled for separations $\gtrsim 3$ AU for nearby field brown dwarfs (e.g., Reid et al. 2008) and $\gtrsim 10$ AU for brown dwarfs in star-forming regions (e.g., Biller et al. 2011), as these separations can be directly resolved by Hubble Space Telescope or ground-based adaptive optics observations. The detection and characterization of brown dwarf binaries at close separations was first explored by radial velocity (RV) surveys (e.g., Joergens 2008; Blake et al. 2010) and recently also by ground-based astrometry (Sahlmann et al. 2014). The Gaia astrometric space mission is expected to make a significant contribution to the study of brown dwarf binaries at separations of a few AU, including planets orbiting brown dwarfs. Gaia will probe the frequency of brown dwarf binaries and provide astrometric orbits for those brown dwarfs that are revealed during the data analysis process as "non-single stars" (Gaia terminology for binary systems).

There are promising indications that brown dwarfs can have planets. Doppler surveys found in recent years that planets orbiting cool M-stars are frequent (e.g. Bonfils et al. 2013; Dressing & Charbonneau 2013). Brown dwarfs have the basic ingredients for planet formation, as they are surrounded by disk material of a few Earth masses up to one Jupiter mass (e.g., Harvey et al. 2012; Joergens et al 2012a), and show grain growth in their disks (e.g. Ricci et al. 2013). Recently a free-floating planetary mass object was found to harbor a substantial disk of more than 10 Earth masses (Joergens et al. 2013) opening the possibility of the existence of satellites / planets around free-floating planets. The first brown dwarfs were found to have low-mass substellar companions at a few AU orbital distance (Joergens & Müller 2007; Sahlmann et al. 2013) and even low-mass planetary companions (Bennett et al. 2008). However, the frequency of planets around brown dwarfs is completely unknown and might be determined by Gaia.

2. Spectroscopic brown dwarf binaries

Although one of the first detected brown dwarfs turned out to be a spectroscopic binary (Basri & Martín 1999), the search for spectroscopic brown dwarf binaries and the determination of their orbits remained a difficult and expensive business as it requires longterm monitoring at large telescopes, such as the Very Large Telescope (VLT) or Keck. As a result the number of known spectroscopic brown dwarf binaries is still small, with a handful of confirmed systems (e.g., Simon et al. 2006; Stassun et al. 2006; Joergens & Müller

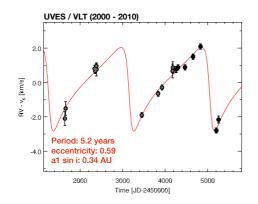


Fig. 3. Radial velocity orbit of the young brown dwarf binary Cha H α 8 (M6) based on VLT/UVES monitoring. The best-fit Kepler orbit is shown in red. See Joergens et al. (2010).

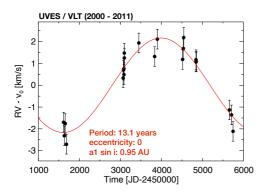


Fig. 4. Radial velocity orbit of the young very lowmass star CHXR 74 (M4.3) based on VLT/UVES data. The best-fit Kepler model is shown in red. See Joergens et al. (2012b).

2007; Blake et al. 2008). Furthermore, most brown dwarf RV surveys probe separation ranges of only a fraction of an AU (cf. Fig. 1). Exceptions are an RV survey at the VLT with UVES (Joergens 2008) in the young star forming region Chamaeleon I (Cha I, 2 Myr, 160 pc) that probes separation up to 3 AU (red curve in Fig. 1) and one at the Keck telescope with NIRSPEC of field brown dwarfs that probes separations up to 1 AU (Blake et al. 2010). Both of these surveys have the sensitivity to detect RV planets in close orbits around brown dwarfs. Fig. 2 displays the detection probability for planets of the RV survey in Cha I. Known brown dwarf and very low-mass binary systems with orbital constraints from RV surveys play an important role for the characterization of low-mass binaries with Gaia because the combination of RV data and astrometry might considerably improve the final orbit (Neveu et al. 2012). Fig. 3-4 display RV orbit determinations of two brown dwarf / very low-mass binaries (Joergens & Müller 2007, Joergens et al. 2010, 2012b) that are very promising candidates for detecting their astrometric orbits with Gaia, as described in the following sections.

3. Astrometric signal of a binary

The astrometric orbit of an unresolved binary is the orbit of the photocenter of the system around the center of mass projected into the tangential plane. For a planetary system for which the luminosity of the planet is negligible compared to that of the host star, the astrometric orbit can be approximated by that of the primary. This is not the case for higher mass companions, as described below. The projection of the true orbit into the tangential plane depends on the inclination i of the orbital plane; i remains unconstrained by RV orbit solution.

The relation for the astrometric signal in arcseconds is given by the observable spatial displacement dx at the distance D (Eq. 1). In the case of negligible companion luminosity, the peak-to-peak displacement dx can be expressed by twice the apparent angular size of the semi-major axis of the primary (Eq. 2, Fig. 5). It is noted that the semi-major axis of the apparent orbit is in general smaller than the semi-major axis of the true orbit. In the most unfavorable case for astrometry (ω =90°, i=90°) it is identical to the semi-minor axis of the true orbit. Using $a_1 M_1 = a_2 M_2$ one obtains the well-known relation (Eq. 3) for the peak-to-peak astrometric signal of a planet.

For binaries in which the secondary contributes significantly to the total luminosity of the system, the photocenter is shifted from the position of the primary towards the secondary. This is illustrated in Fig. 5. While a more massive companion causes a larger orbit of the primary (a_1), the observable displacement de-

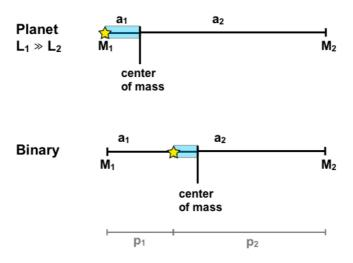


Fig. 5. Illustration of the astrometric signal of a planet (top) and a binary in which the luminosity of the secondary is not negligible (bottom). Indicated are the positions of the two components (M_1, M_2) , the center of mass, the photocenter (yellow star), the semi-major axes of the primary's and secondary's orbit (a_1, a_2) , and the size of the astrometric displacement (blue-filled area).

creases with larger companion mass because the shift of the photocenter towards the center of mass leads to a reduced observable orbit $a_1 - p_1$ (Eq. 4). We derive Eq. 5 for the peakto-peak displacement of a binary by applying $p_1 L_1 = p_2 L_2$ and $a_1 M_1 = a_2 M_2$. One can see that in the limiting case of an equal-mass and equal-luminosity binary ($M_1 = M_2, L_1 = L_2$), the astrometric displacement dx is zero. The peak-to-peak astrometric signal for a binary in which the luminosity of the secondary cannot be neglected is given in Eq. 6. These relations are applied in the following section to estimate the astrometric signal of two brown dwarf / very low-mass spectroscopic binaries.

Planet:
$$\Theta[''] = \frac{dx [AU]}{D [pc]}$$
 (1)

$$dx = 2a_1 \tag{2}$$

$$\Theta[''] = \frac{2 a_1 [AU]}{D [pc]} = \frac{M_2}{M_1} \cdot \frac{2 a_2 [AU]}{D [pc]}$$
(3)

Binary: $dx = 2(a_1 - p_1)$ (4)

$$dx = 2\left(\frac{M_2}{M_1 + M_2} - \frac{L_2}{L_1 + L_2}\right) \cdot a \quad (5)$$

$$\Theta[''] = \left(\frac{M_2}{M_1 + M_2} - \frac{L_2}{L_1 + L_2}\right) \cdot \frac{2 \, a \, [\text{AU}]}{D \, [\text{pc}]} \quad (6)$$

4. Gaia astrometric orbit predictions

4.1. Cha H α 8

Cha H α 8 (M6) was discovered to be a very young spectroscopic brown dwarf binary in Cha I (Joergens & Müller 2007). The RV orbit solution based on 10 years of UVES monitoring with high-spectral resolution at the VLT (Fig. 3) has an orbital period of 5.2 years, an eccentricity of 0.59, and a semi-major axis of the primary of $a_1 \sin i = 0.34$ AU (Joergens et al. 2010).

With a V magnitude of 20.1 mag (Comerón et al. 2000) Cha H α 8 should be easily observable with Gaia. Gaia's faint star limit of $G \sim 20$ mag (http://sci.esa.int/gaia) translates for brown dwarfs to a limit in V of about 23 mag or even slightly fainter. This follows from using $(V - I_C) \approx 4.30$ from Kenyon & Hartmann (1995) and the relation to convert V to G magnitudes given $(V - I_C)$ from Jordi et al. (2010), which yields a (V - G) color of an M6 dwarf of about 3 mag, and even larger for later-type brown dwarfs.

To estimate the peak-to-peak astrometric signature of Cha H α 8 we first consider the size of the apparent orbit of the primary. The min-

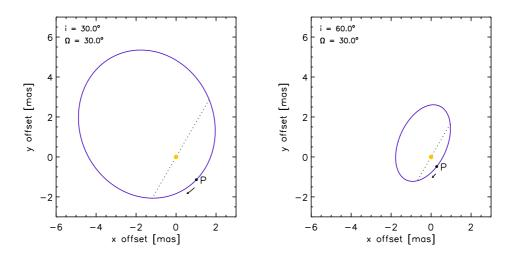


Fig. 6. Prediction of the orbit of the primary in Cha H α 8 based on RV orbit parameters and assumptions for the longitude of ascending node Ω and the inclination *i*. Note that the observable astrometric orbit is smaller than shown here because of the significant luminosity of the companion (see text). Marked are: focal point (yellow), line of nodes (dotted line), periastron time (P), direction of motion (arrow). The orientation of the apparent orbit changes as function of *i*, because varying fractions of the true semi-major axis are hidden due to projection. In contrast to *i*, the choice of Ω does only rotate the orbit in the tangential plane but not affect its size or shape.

imum apparent angular size of twice the semimajor axis of the primary is given by twice the *semi-minor* axis of the true orbit of the primary for an inclination of 90°. Using the determined RV orbit parameters yields a minimum positional displacement of 0.54 AU, corresponding to 3.4 mas at a distance of 160 pc. For smaller inclinations, the astrometric orbit would be significantly larger. We performed simulations of the orbit of the primary around the center of mass for Cha H α 8 (cf. Fig. 6) and find as apparent size of the primary's orbit about 4 mas for *i*=60° and about 7 mas for *i*=30°, resp.

To derive the astrometric signal of Cha H α 8 the luminosity of the companion has to be taken into account. We estimate the luminosity ratio of the two components of Cha H α 8 as $L_2/L_1 \ge 0.18$ based on the RV orbit and evolutionary models (Baraffe et al. 1998). By applying Eq. 6 we predict a peak-to-peak astrometric signature of Cha H α 8 of 1.2 - 1.6 mas for $i = 60^\circ - 90^\circ$. This should be detectable with Gaia given the envisioned performance of this space mission.

4.2. CHXR 74

The young very low-mass star CHXR 74 (M4.3) was detected to be a spectroscopic binary in Cha I based on long-term UVES monitoring (Joergens et al. 2012b). The best-fit RV orbit (Fig. 4) has a period of 13.1 years, e = 0, and $a_1 \sin i = 0.95$ AU. From nondetection of the long-period companion in high-resolution NACO/VLT images, an upper limit of the companion mass and a minimum inclination angle of 40° were derived (Joergens et al. 2012b). Considering different inclinations between 90° and 40° and taking the luminosity of the companion into account $(L_2/L_1 = 0.3 - 0.5)$, we predict a peak-to-peak astrometric signal between 0.4 and 0.8 mas for CHXR 74. This should be detectable with Gaia for this V=17.3 mag object. While the duration of the Gaia mission is shorter than the orbit of CHXR 74, combining RV data and RV orbital parameters with Gaia astrometric data will likely allow the determination of its astrometric orbit.

5. Conclusions

We presented predictions of the astrometric signal of the two brown dwarf / very low-mass spectroscopic binaries Cha H α 8 and CHXR 74 being of the order of 0.5 mas to more than 1 mas. These astrometric orbits should be easily detectable with Gaia. The combination of their RV data from our survey and Gaia astrometry might considerably improve their final orbits. Both systems can play a key role because they are very young and provide constraints for the early evolution of very low-mass objects. Furthermore, they are two representatives of only a handful of brown dwarf and very lowmass RV binary systems with solved orbits. Their relatively long orbital periods (>5 yrs) qualify them as promising Gaia targets.

References

- Baraffe, I., et al. 1998, A&A 337, 403
- Basri, G., Martín, E. L. 1999, AJ, 118, 2460
- Basri, G., & Reiners, A. 2006, ApJ 132, 663
- Bennett, D. P., Bond, I. A., Udalski, A., et al. 2008, ApJ, 684, 663
- Biller, B., et al. 2011, ApJ, 730, 39
- Blake, C. H., et al. 2008, ApJ, 678, L125
- Blake, C. H., Charbonneau, D., White, R. J. 2010, ApJ, 723, 684
- Bonfils, X., Delfosse, X., Udry, S., et al. 2013, A&A, 549, A109
- Burgasser, A. J., et al. 2007, in Protostars and Planets V, eds. B. Reipurth, D. Jewitt & K. Keil (University of Arizona Press, Tucson,), 427

- Comerón, F., Neuhäuser, R., & Kaas, A. A. 2000, A&A, 359, 269
- Dressing, C. D., Charbonneau, D. 2013, ApJ, 767, 95
- Gould, A., Udalski, A., Monard, B., et al. 2009, ApJ, 698, L147
- Guenther, E. W., & Wuchterl, G. 2003, A&A, 401, 677
- Harvey, P.M., Henning, Th., Liu Y., et al. 2012, ApJ, 755, 67
- Joergens, V. 2008, A&A, 492, 545
- Joergens, V., & Müller, A. 2007, ApJ, 666, L113
- Joergens, V., Müller, A., Reffert, S. 2010, A&A, 521, A24
- Joergens, V., et al. 2012a, A&A, 543, A151
- Joergens, V., Janson, M., Müller, A. 2012b, A&A, 537, A13
- Joergens, V., et al. 2013, A&A, 558, L7
- Jordi, C., Gebran, M., Carrasco, J. M., et al. 2010, A&A, 523, A48
- Kenyon, S. J., Hartmann, L. 1995, ApJS, 101, 117
- Kurosawa, R., Harries, T. J., & Littlefair, S. P. 2006, MNRAS, 372, 1879
- Neveu, M., et al. 2012, in Orbital Couples: Pas de Deux in the Solar System and the Milky Way, eds. F. Arenou, D. Hestroffer (Observatoire de Paris, Paris), 81
- Reid, I. N., et al. 2008, AJ, 135, 580
- Ricci, L., et al. 2013, ApJ, 764, L27
- Sahlmann, J., et al. 2013, A&A, 556 A133
- Sahlmann, J., et al. 2014, MmSAI, 85, 674
- Simon, M., Bender, C., Prato, L. 2006, ApJ, 644, 1183
- Stassun, K. G., Mathieu, R. D., & Valenti, J. A. 2006, Nature, 440, 311